
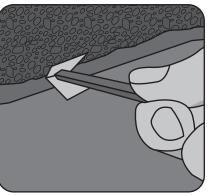
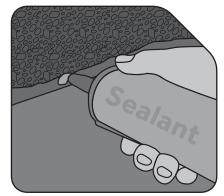


Builders Metal Works Installation Instructions

HallClips[®] & HallClips+[®]







Install the HallClip® and HallClips+® with the 'H' facing upwards.

One pack of HallClips® fixes up to 20 linear metres of flashing and one pack of HallClips+® fixes up to 10 linear metres of flashing.

 ${\rm HallClips}^{\circledast}$ and ${\rm HallClips}^{\circledast}$ can be pushed into the chase securely with a screwdriver or similar hand tool.

Use appropriate personal protective equipment.